

Product Information TSMF

FOOD

Temperature Sensor Mini

FLEX adapt

Application/Specified usage

- · Temperature sensor in mini housing for food applications
- · Aseptic temperature process connections without product contact for inline, precise and fast measurement. Prefabricated thermowells and build-in systems avoid opening process.
- · Demounting the sensor without opening the process and without electrical disconnection avoid downtime of the equipment at calibration and maintenance.

Application examples

- · Monitoring of CIP-/SIP-process
- · Safe temperature measurement in hot steam and pressurized pipes
- · Measurement in vessels with agitators with front-flush version
- · Temperature monitoring in vessels or pipes

Hygienic design/Process connection

- · Hygienic process connection with CLEANadapt or FLEXadapt
- · Versions available with EHEDG approval
- · Versions available to conform to 3-A Standard 74-
- · All wetted materials are FDA-conform
- · Sensor completely made of stainless steel or stainless steel and PEEK
- · Complete overview of process connections: see order code
- · The Anderson-Negele CLEANadapt and FLEXadapt system offers a flowoptimized, hygienic and easily sterilizable installation solution for sensors.

Features/Advantages

- · High accuracy and high ambient temperature resistance
- Customer offset and slope adjustment
- · Flex hybrid mode with digital IO-Link or analog 4...20 mA
- · Process temperature range -50...250 °C / -58...482 °F

Options/Accessories

- · 2x RTD
- · Front-flush mounting
- · Integrated transmitter
- · Programmable transmitters TTM.I and TTM.H using IO-Link
- · Different RTDs (Pt100, Pt1000) and classes of accuracy (A, AA, AAA)
- · Fast response sensor tip ø 3 mm / 0.12 in
- · Spacers for high process temperature up to 250 °C / 482 °F
- Extended temperature range (-200...400 °C / -328...752 °F)
- · Pre-assembled connecting cable for M12 plug
- · Hardwired cable in customer length and other material available
- · Programmable with any IO-Link master
- · Add-On Instructions are available at www.anderson-negele.com/aoi

CLEANadapt

Communication



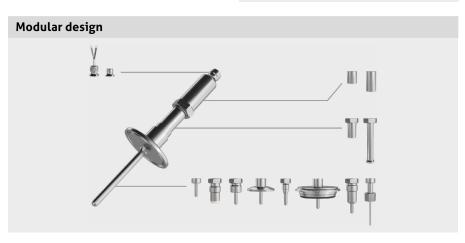


Temperature sensor TSM with Tri-Clamp



Temperature sensor TSM for FLEXadapt ESF system





2

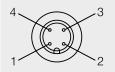
Process connection		
Process connection	CLEANadapt FLEXadapt ESF G3/8" Sensor G3/8" Tri-Clamp Varivent Thread Plain rod	M12, G1/2", G1/2"-P, G1/2"-SP, G1/2"-PFF, G1/2"-SPFF Sensor with cap nut, sensor tip Ø 3 mm Sensor with cap nut, sensor tip Ø 4 mm 1/2", 3/4", DN10, 1", 1½", 2", 2½", 3" (DIN 32676) DN10/15 (type B), DN25 (type F), DN40/50 (type N) G1/4", G1/2" (DIN ISO 228)
Tightening torque	CLEANadapt M12, G1/2"-P, -SP, -PFF, -SPFF CLEANadapt G1/2"	10 Nm 20 Nm
Dimensions	insertion length probe diameter sensor tip diameter	02000 mm / 078.74 in 3, 4, 6, 8, 10, 12 mm / 0.12, 0.16, 0.24, 0.31, 0.39, 0.47 in 3, 4, 6 mm / 0.12, 0.16, 0.24 in, see dimensional drawings
Materials	connecting head, spacer wetted parts CLEANadapt G1/2"-P, -SP, -PFF, -SPFF	stainless steel 1.4301 / AISI 304 stainless steel 1.4404 / AISI 316L PEEK, FDA 21 CFR 177.2415
Surface finish		$R_a \le 0.8 \ \mu m$ / 32 μin
Operating pressure	CLEANadapt CLEANadapt G1/2"-P, -SP, -PFF, -SPFF	50 bar maximum 10 bar maximum
Process temperature	standard range extended range	-50250 °C / -58482 °F -200400 °C / -328752 °F
Resistance Temperature Detector (RTD)	accuracy classes	Class A: ±(0.15 + 0.002 × t) °C Class AA / 1/3 DIN B: ±(0.1 + 0.0017 × t) °C Class AAA / 1/10 DIN B: ±(0.03 + 0.0005 × t) °C
Electrical connection	plug connection hardwired cable hardwired cable	M12 plug 1.4301 / AISI 304 PVC LIYY 4 x 0.25 mm² / AWG 23 (perm. process temp. ≤ 90 °C) PTFE 4 x 0.14 mm² / AWG 26 (perm. process temp. ≤ 250 °C)
Protection class		IP 69 K (with electrical connection M12 plug)
Transmitter TTM.I, TTM.H		
Temperature ranges	ambient storage	-4095 °C / -40203 °F -5590 °C / -67194 °F
Measuring ranges		standard °C: -1040, 050 / 100 / 150 / 200 °C standard °F: 0100, 0150, 0200, 30230, 0250 °F custom ranges programable
Accuracy	input repeatability	≤ 0.1 K (at ambient ≤ 85 °C / 185 °F) ≤ 0.05 K
Temperature drift	typical maximum	5 mK/K (at 25 °C / 77 °F) 10 mK/K (at 25 °C / 77 °F)
Adjustments	damping offset slope	0120 s ≤ ±10 K ≤ ±25 %
Digital output	digital resolution master cycle time power supply	IO-Link 0.01 K ≥ 51.2 ms 1830 V DC according to IO-Link
Analog output (TTM.H only)	signal accuracy temperature drift typical temperature drift max effect of supply voltage variations maximum load resistance power supply	420 mA, 2 wire ≤ 0.05 % of upper range limit 0.0005 %/K (at 25 °C / 77 °F) 0.003 %/K (at 25 °C / 77 °F) < 0.001 %/V (at 24 V DC) R ≤ (V DC - 12 V): 0.024 A (at 25 °C / 77 °F), see diagram 1230 V DC

Accuracy classes of temperature sensors Tolerances for Pt100 acc. to DIN EN 60751			
Pt100	Class A	Class AA / 1/3 DIN B	Class AAA / 1/10 DIN B
0°C / 100Ω	±0.15 K / ±0.06 Ω	±0.10 K / ±0.04 Ω	±0.03 K / ±0.01 Ω
100 °C / 138.5 Ω	±0.35 K / ±0.13 Ω	±0.27 K / ±0.10 Ω	±0.08 K / ±0.03 Ω

Accuracy classes of temperature sensors Tolerances for Pt1000 acc. to DIN EN 60751			
Pt1000	Class A	Class AA / 1/3 DIN B	Class AAA / 1/10 DIN B
0°C / 1000 Ω	±0.15 K / ±0.6 Ω	±0.10 K / ±0.4 Ω	±0.03 K / ±0.1 Ω
100°C / 1385.1Ω	±0.35 K / ±1.3 Ω	±0.27 K / ±1.0 Ω	±0.08 K / ±0.3 Ω

Electrical connection without transmitter

1x RTD with M12 plug





Electrical connection with transmitter

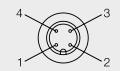
1x RTD with M12 plug for analog operation

1: + power supply

2: - power supply 4...20 mA

3: not connected

4: not connected



2x RTD with M12 plug





1x RTD with M12 plug for IO-Link operation

1: + power supply 24 V DC

2: not connected

3: - power supply

4: IO-Link



Hardwired cable | PVC (LIYY)

1x RTD

WH YE BN GN



WH YE BN GN 1st RTD RD BU PK GY 2nd RTD





Hardwired cable | PTFE

1x RTD

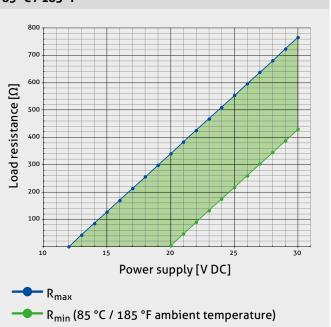
RD RD WH WH

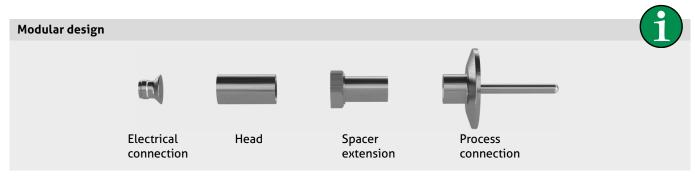
2x RTD

RD RD WH 1st RTD VT VT YE 2nd RTD



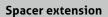
Load resistance diagram at ambient temperature 85 °C / 185 °F





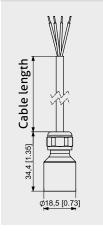
Electrical connection | Head

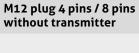


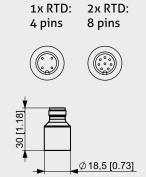




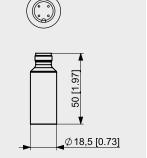
Hardwired cable



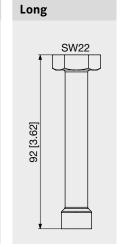




M12 plug 4 pins with transmitter



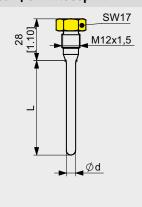
Short SW22 42 [1.65]



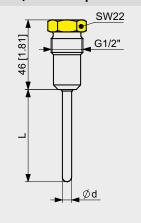
Process connection



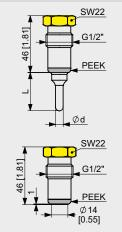
CO1 | CLEANadapt M12

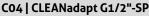


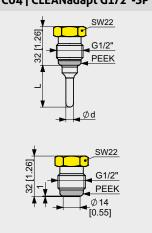
CO2 | CLEANadapt G1/2"



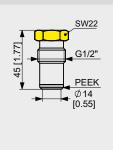
CO3 | CLEANadapt G1/2"-P



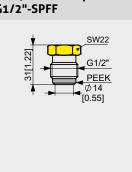




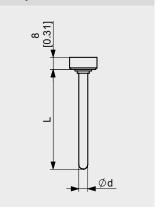
CO5 | CLEANadapt G1/2"-PFF



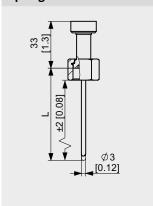
CO6 | CLEANadapt G1/2"-SPFF



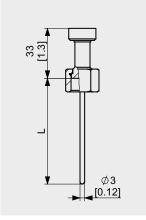
NO1 | Plain rod



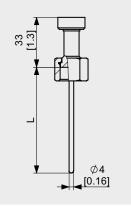
M01 | FLEXadapt ESF G3/8" cap nut, Ø 3 mm, spring loaded



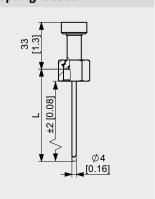
M02 | FLEXadapt ESF G3/8" cap nut, ø 3 mm



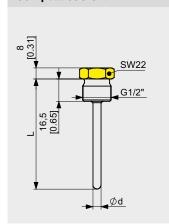
M03 | Sensor G3/8" cap nut, ø 4 mm



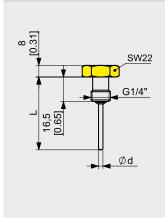
M04 | Sensor G3/8" cap nut, ø 4 mm spring loaded



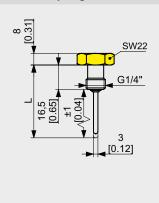
G01 | Thread G1/2"



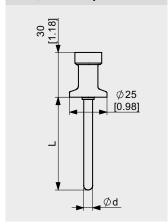
G02 | Thread G1/4"



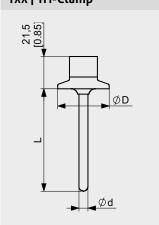
G03 | Thread G1/4" ø 3 mm, spring loaded



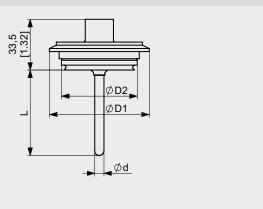
T05 | Tri-Clamp 1/2", 3/4"



Тхх | Tri-Clamp



Vxx | Varivent



Advice



Tighten the sensor only at the lower, marked in yellow spanner flat!

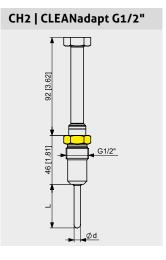
Tri-Clamp size		
Туре	ø D [mm / inch]	
T10	34.0 / 1.34	
TC1	50.5 / 1.99	
TC2	64.0 / 2.52	
T25	77.5 / 3.05	
TC3	91.0 / 3.58	

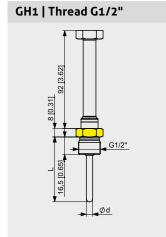
Dimensions table Varivent			
Туре	Varivent type	ø D1 [mm / inch]	ø D2 [mm / inch]
V10	В	52.7 / 2.09	31.0 / 1.22
V25	F	66.0 / 2.60	50.0 / 1.97
V40	N	84.0 / 3.31	68.0 / 2.68

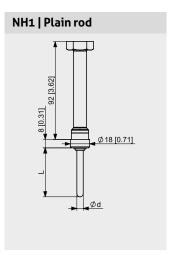
Process connections with extended temperature range

CH1 | CLEANadapt M12

Ød

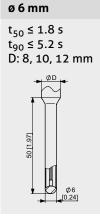


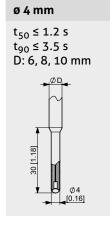


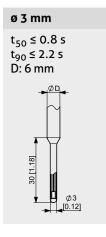


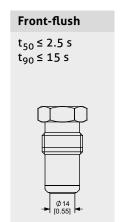
Sensor tip diameter and response time

All temperature sensors are available with smaller sensor tips, to ensure a shorter response time. The mentioned times were measured by emersing a temperature sensor from room temperature into boiling water. The response times given are typical measured values and may vary due to factors such as process connection, immersion length and medium.









Mechanical connection/Installation



 Use Negele CLEANadapt or FLEXadapt system for safe operation of measuring point!

Conventional usage



- \cdot Not suitable for applications in explosive areas.
- Not suitable for applications in safety-relevant system parts (SIL).

Transport/Storage



- · Do not store outside
- · Store in an area that is dry and dust-free
- · Do not expose to corrosive media
- · Protect against solar radiation
- · Avoid mechanical shock and vibration
- · Storage temperature -55...90 °C / -67...194 °F
- Relative humidity max. 98 %

Standards and guidelines



 Compliance with the applicable regulations and directives is mandatory.

Note on CE



- Applicable directives:
 Electromagnetic Compatibility Directive 2014/30/EU
- Compliance with the applicable EU directives is identified by the CE label on the product.
 - The operating company is responsible for complying with the guidelines applicable to the entire installation.

Cleaning/Maintenance



 When using a pressure washer, do not point the nozzle directly at the electrical connections.

Reshipment



- Sensors shall be clean and free of media or heatconductive paste and must not be contaminated with dangerous media!
- Use suitable transport packaging only to avoid damage of the equipment!

Disposal



- Electrical devices should not be disposed of with household trash. They must be recycled in accordance with national laws and regulations.
- Take the device directly to a specialized recycling company and do not use municipal collection points.

Note on 3-A Sanitary Standard 74-



Information on installation according to 3-A standard is available on our website:

www.anderson-negele.com/3A74.pdf

Click on the PDF icon to download the document.

Note on EHEDG Hygienic Standard Type EL Class I



Information on installation according to EHEDG standard is available on our website:

www.anderson-negele.com/EHEDG.pdf

Click on the PDF icon to download the document.

Note on IO-Link



Information on parameters and events are available on our website:

www.anderson-negele.com/iodd

Click on the IO-Link icon to open the website.

FOOD Order Code

8

Order code

```
TSMF
         Temperatur Sensor Mini for Food Applications, material wetted parts 1.4404 / AISI 316L
         Process connection (A: 3-A conform, E: EHEDG approval)
         Standard temperature range (-50...250 °C / -58...482 °F)
         T05
                 Tri-Clamp 1/2" and 3/4" (A and E only for 3/4")
         T10
                 Tri-Clamp DN10
                 Tri-Clamp 1" and 11/2" (A) (E)
         TC1
         TC2
                 Tri-Clamp 2" (A) (E)
                 Tri-Clamp 2½" (A) (E)
         T25
         TC3
                 Tri-Clamp 3" (A) (E)
         V10
                 Varivent type B DN10/15
         V25
                 Varivent type F DN25 A ©
         V40
                 Varivent type N DN40/50 (A) (E)
                 CLEANadapt M12
         C01
         C02
                 CLEANadapt G1/2"
         CO3
                 CLEANadapt G1/2"-P (PEEK) (A) (E)
         CO4
                 CLEANadapt G1/2"-SP (short version, PEEK) (A) (E)
                 CLEANadapt G1/2"-PFF (PEEK front-flush)
         C05
         C06
                 CLEANadapt G1/2"-SPFF (short version, PEEK front-flush)
         N01
                 Plain rod
         G01
                 Thread G1/2"
         G02
                 Thread G1/4"
         Without media contact
         G03
                 Thread 1/4", sensor tip Ø 3 mm, spring loaded
                 FLEXadapt ESF G3/8" with cap nut, sensor tip Ø 3 mm, spring loaded
         M01
         M02
                 FLEXadapt ESF G3/8" with cap nut, sensor tip Ø 3 mm
         M03
                 Sensor G3/8" with cap nut, sensor tip ø 4 mm
         M04
                 Sensor G3/8" with cap nut, sensor tip ø 4 mm, spring loaded
         Extended temperature range (-200...400 °C / -328...752 °F)
                 CLEANadapt M12 (incl. spacer)
         CH<sub>2</sub>
                 CLEANadapt G1/2" (incl. spacer)
         GH1
                 Thread G1/2" (incl. spacer)
         NH1
                 Plain rod (incl. spacer)
                 Spacer extension
                      Without spacer (permanent process temperature ≤ 100 °C / 212 °F,
                      standard for extended temperature range)
                      Short spacer (permanent process temperature ≤ 150 °C / 305 °F)
                      Long spacer (permanent process temperature ≤ 250 °C / 482 °F)
                      RTD type
                           1x Pt100 A, 2-wire (probe length ≤ 250 mm)
                      0
                           1x Pt100 AA, 2-wire (probe length \le 150 mm)
                      1
                           2x Pt100 A, 2-wire (probe length \leq 250 mm)
                      2
                           2x Pt100 AA, 2-wire (probe length \le 150 mm)
                      3
                           1x Pt100 A, 4-wire (probe length \geq 50 mm)
                           1x Pt100 AA, 4-wire (probe length \ge 50 mm)
                           1x Pt100 AAA, 4-wire (probe length \ge 50 mm)
                           2x Pt100 A, (3) 4-wire (probe length ≥ 50 mm, 3-wire with sensor tip Ø 3 mm)
                      7
                      8
                           2x Pt100 AA, (3) 4-wire (probe length ≥ 50 mm, 3-wire with sensor tip Ø 3 mm)
                      9
                           2x Pt100 AAA, 4-wire (probe length \ge 50 mm)
                      Α
                           1x Pt1000 A, 2-wire
                      В
                           1x Pt1000 AA, 2-wire
                      C
                           2x Pt1000 A, 2-wire
                      D
                           2x Pt1000 AA, 2-wire
```

Order Code FOOD

Order code

9

Variable probe length [mm] - for process connections not listed separately

Only for front-flush process connections C03, C04, C05, C06

10...150 In steps of 5 mm,

process connections NO1, GO1, GO2, GH1, NH1: min. length 30 mm

160...500 In steps of 10 mm

550...2000 In steps of

50 mm, 550 mm up tp 1000 mm 100 mm, 1100 mm up to 2000 mm

Intermediate lengths

Not for M0x, C03, C04, C05, C06, G03 (Minimum order quantity: 3 pieces)

Probe lengths [mm] for different process connections

For process connection C03, C04

Front-flush versionWith probe Ø 8 mmWith probe Ø 6 mm

In steps of 5 mm, 30 mm up to 150 mm In steps of 10 mm, 160 mm up to 500 mm

For front-flush process connection C05, C06

0

For process connection	For process connection
without media contact M01, M02	without media contact G03
37	36
59	61
83	75
97	93
160	100
For process connection	105
without media contact M03, M04	115
68	120
	130
148	140
198	160
234	
238	
249	

Probe diameter

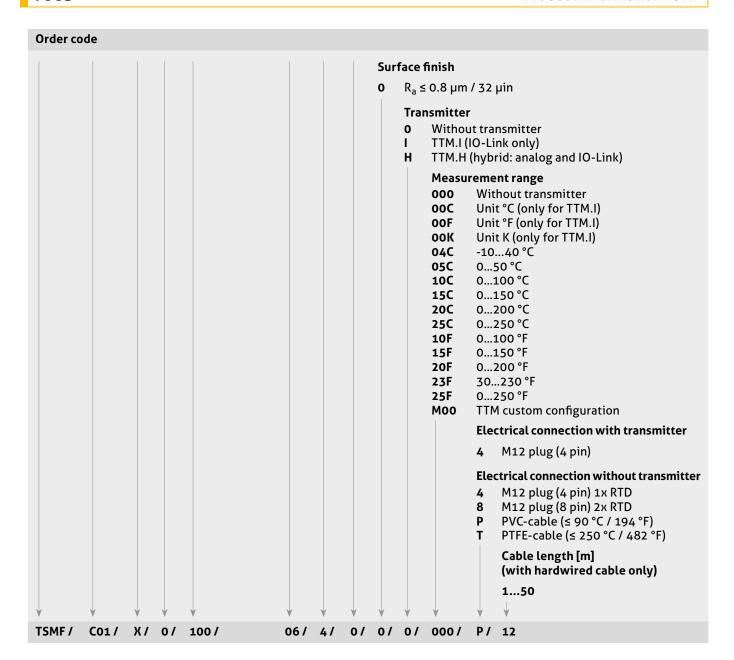
- **00** 0 mm (standard for front-flush version: C03, C04, C05, C06)
- 3 mm (standard for M01, M02, G03, not for xHx)
- 04 4 mm (standard for M03, M04)
- 6 mm (standard for C03, C04 with probe length 30 mm up to 500 mm)
- 8 mm (standard for C03, C04 with probe length 10 mm, not for T05, V10, C01, CH1)
- 10 mm (not for Txx, Vxx, C01, G02, CH1)
- 12 mm (not for Txx, Vxx, C01, G02, CH1)

Sensor tip diameter, only for probe length ≥ 50 mm

- X Without reduction (standard for M0x, G03)
- 3 For probe ø 6 mm
- 4 For probe Ø 6, 8, 10 mm
- **6** For probe Ø 8, 10, 12 mm

Material

- 0 1.4404 / AISI 316L without certificate (standard for C03, C04, G0x, M02, M03)
- 1.4404 / AISI 316L incl. material certificate



Accessories

PVC-cable with M12 connection, brass nickel-plated, IP69K, shielded

M12-PVC/5G-8m 5 pin, length 8 m M12-PVC/5G-15m 5 pin, length 15 m M12-PVC/5G-30m 5 pin, length 30 m